



Case Study Portugal

Paper B

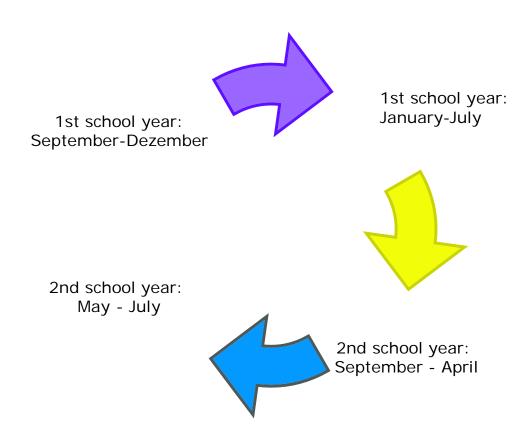








To structure the 2 school years in 4 special parts:







1st school year: September – December: Icebreaking Time

To plan for each lesson, a playful activity to help the group to become acquainted with the others, example:

Reality Check

(Video http://www.metalogtools.co.uk/en_gb/intercultural-communication/realitycheck.html)







1st school year: January – July: **Teambuilding Time**

To plan for each lesson, a playful activity that helps the students to trust each other, example:

The band

(Video http://www.metalogtools.co.uk/en_gb/team-development/band-packsack.html)







1st school year: January – July: Teambuilding Time

To plan for each lesson, a playful activity that helps the students to trust each other, example:

Card game: "More than one Story"







1st school year: January – July: Teambuilding Time

To plan for each lesson, a playful activity that helps the students to trust each other, example:

Pipeline

(Video: http://www.metalogtools.co.uk/en_gb/team-development/pipeline.html)







2nd school year: September- April: Dynamic and Creative Time

To plan a project that activates students to be dynamic and creative in their work.

Helping each other should be more effective than deciding or working alone

Organizing a "Hang-Glider Festival"









2nd school year: September- April: Dynamic and Creative Time

HeckMeck

http://www.metalogtools.co.uk/en_gb/team-development/heckmeck.html








2nd school year: September- April: Dynamic and Creative Time

The Maze

(Video http://www.metalogtools.co.uk/en_gb/team-development/pfadfinder.html)








2nd school year: September- April: Dynamic and Creative Time

Team2 (Video http://www.metalogtools.co.uk/en_gb/team-development/team2.html)







2nd school year: May – July: **Stabilization Time**

To plan for each lesson, a playful activity that make students know about their assets and benefits in order to find a job after school time, it is important to learn something about positive criticism

Culturally

http://www.metalogtools.co.uk/en_gb/intercultural-communication/culturallye-xxl.html







To plan not only the school themes but also the social development of the students.



TEACHING and LEARNING

To collect prospects and wishes at the beginning of a course and Feed-backs at the End of the course from the participants. So the School can make a Quality Evaluation.

Learner outcomes

 Attainment of curriculum objectives

Learning experiences

- Learning environment
- Engagement in learning
- Learning to learn

Teachers' practice

- Preparation for teaching
- Teaching approaches
- Management of pupils
- Assessment

NECESSARY CONDITIONS: MATERIAL / PLACE / TIME



- •Once a month there should be a whole lessons for the teambuilding activities.
- •For the teachers the objective of the Teambuilding process should be as important as learning mathematic, languages, etc.
- •The teacher has to prepare the Teambuilding lesson as important than the "normal" lessons, the teacher is the Leader of the game
- Teacher should know about methods how motivation function
- •School has to buy special material for the teambuilding lessons. This material could be used for all new classes.
- Explications of all games and learning matters in short and simple steps.
- Professional Training for teachers in social and psychological themes.





POSSIBLE OBSTACLES



- Lost time during the lessons
- No financial support for the material
- Additional preparation for the teacher to prepare the playful unit.
- •The Director of the School doesn't support the Professional Training for the teachers.
- Refuse of the playful activities by the participants.

never the less, do it